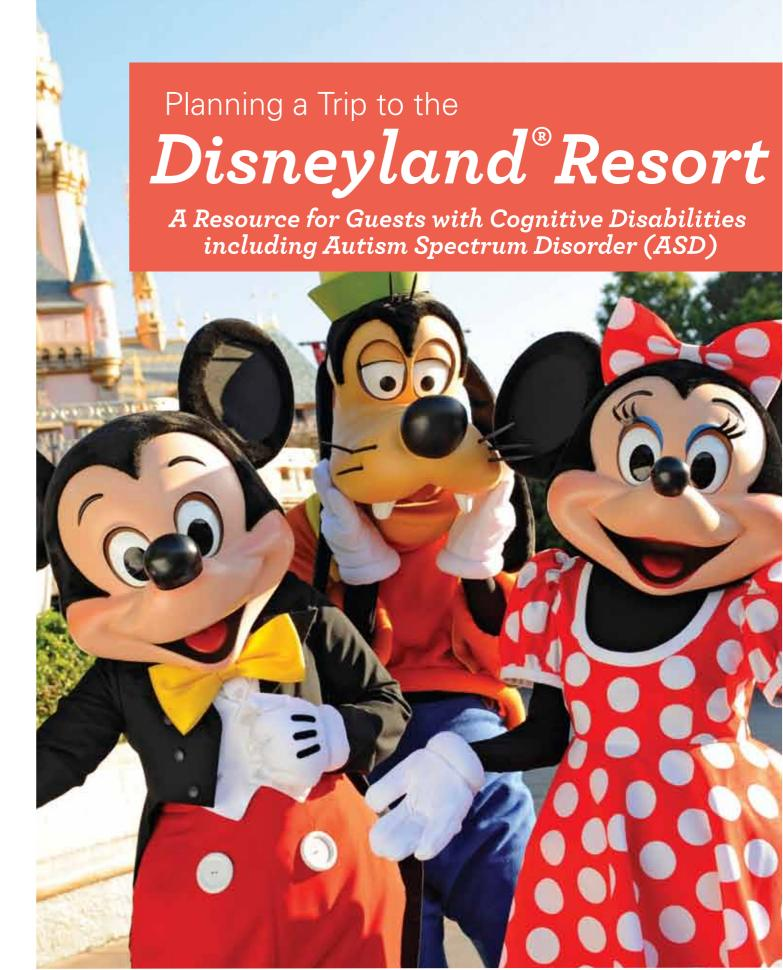


We hope this Guide has provided helpful information in planning a visit for you and your family member with a cognitive disability to the happiest place on earth- the *Disneyland* ® Resort. If you have any questions that were not answered in this Guide, please visit our website at www.disneyland.com or call (714) 781-4636.





Welcome to the *Disneyland® Resort*, the place where imagination is the destination. For young and old, big and small-it's the happiest place on earth! This Guide is designed to assist families of those with cognitive disabilities, including those with Autism Spectrum Disorder (ASD), in planning a trip to the *Disneyland® Resort*.

# Table of Contents

Frequently Asked Questions & Helpful Tips	1-4
Trip Planning Strategies	5-6
Driving & Parking	7-8
Park Entrances/When You Arrive	9-10
Cast Members	11-12
Lost Persons/If You Get Lost	13-14
Attractions Details Matrix	15-28
Accessing Attractions	29-30
Need A Break?	31-32
Disney Characters	33-34

Additional information about the Disneyland® Resort, including our services for Guests with disabilities, can be found by visiting our website at www.disneyland.com or by calling (714) 781-4636. The Disneyland® Park and Disney California Adventure® Park Guides for Guests with Disabilities are also available for download from this website. These Guides outline specific information about each attraction, including height requirements and health restrictions.



#### Q: What are some tips to prepare my family member with a cognitive disability for a trip to the Disnevland® Resort?

A: Advanced planning is recommended for all Guests with cognitive disabilities visiting either Disnevland® Park or Disney California Adventure® Park. As you would imagine, our theme parks offer sensory stimulation including crowds, dark and loud theaters and attractions, lights and noises, and waiting in line. It is suggested that you review the trip planning strategies on pages 5 and 6 of this Guide. You may also refer to this Guide for further suggestions on items to discuss with your family member in advance of your visit and to obtain specific information about our attractions. Additional information can be found by visiting our website at www.disneyland.com or by calling (714) 781-4636.

#### Q: When should I purchase tickets?

A: It is recommended that tickets be purchased in advance to avoid the possibility of waiting in line at our ticket locations in the main entrance plaza/Esplanade area outside of the Theme Park entrances. Tickets for Disneyland® Park and Disney California Adventure® Park, including Annual Passports, can be purchased in advance online at www.disneyland.com or by calling (714) 781-4636.

#### Q: Where is Stroller/Wheelchair Rental?

A: If a member of your family needs to rent a stroller, a wheelchair, or ECV/motorized scooter, proceed to Disneyland® Resort Stroller Shop located in the main entrance plaza to the right of Disneyland® Park entrance.

#### Q: Do you offer a Rider Switch if my family member with a cognitive disability is not able to ride a particular attraction?

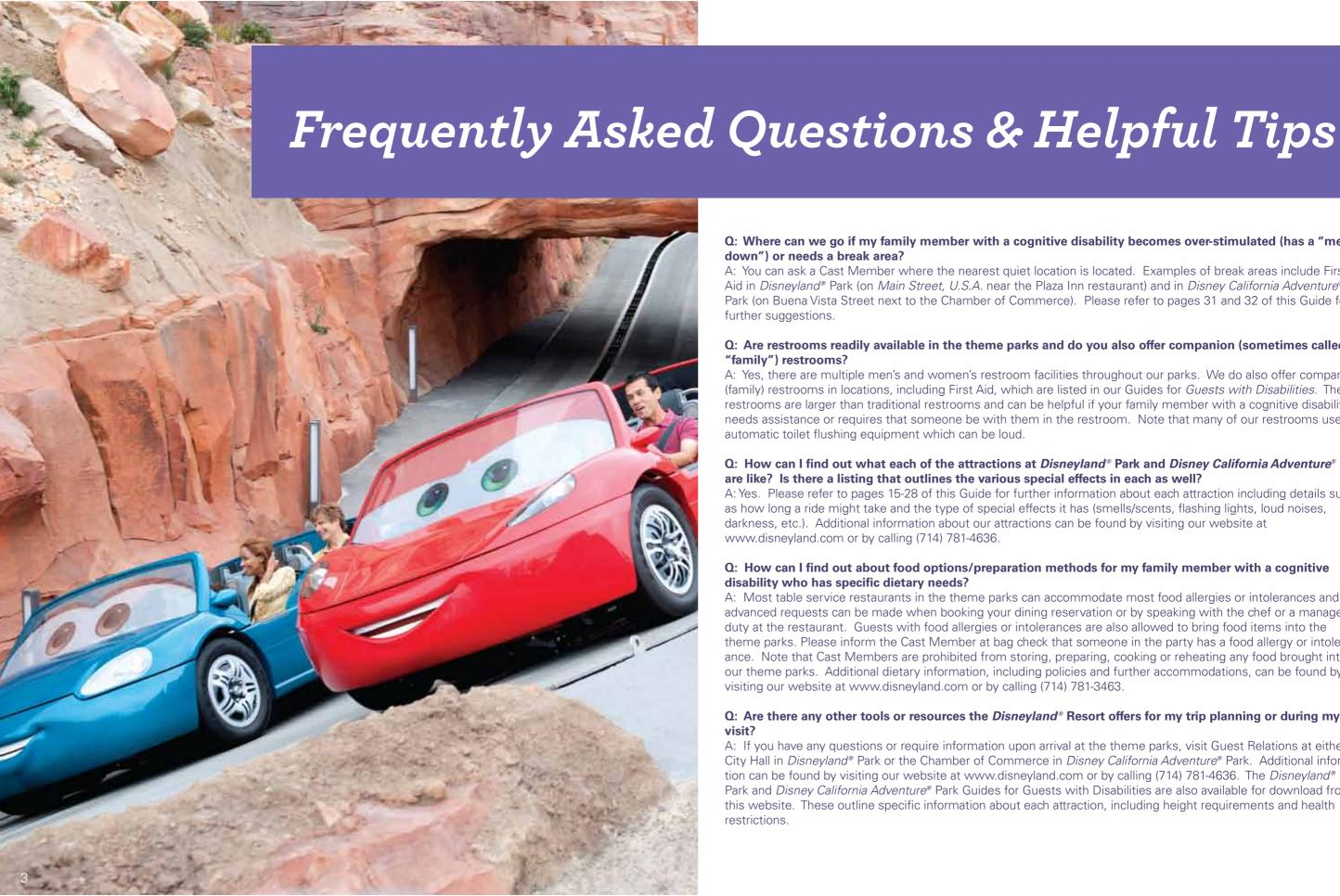
A: Yes. If you have 3 or more in your party, you may be able to take advantage of the attraction Rider Switch program that enables you to experience the attraction while another member of the party waits with the Guest who does not ride. You then "swap" to enable the other party member to enjoy the attraction without having to wait in the line again. For details and to use this service, inquire with the Cast Member at the attraction.

#### Q: What if my family member with a cognitive disability has difficulty waiting in line or understanding the concept of time?

A: To access our attractions, Guests with cognitive disabilities have several options including use of the standard queue, Disney FASTPASS® service, the Disability Access Service Card, and/or additional accommodations based on individual service need. To determine which option or options are best for your party, visit Guest Relations at either City Hall in Disneyland® Park or the Chamber of Commerce in Disney California Adventure® Park. Additional information can be found on pages 29 and 30 of this Guide or by visiting our website at www.disneyland.com.

#### Q: What should I do if my family member with a cognitive disability needs to remain in a stroller while in the attraction queues?

A: Visit Guest Relations at either City Hall in Disneyland® Park or the Chamber of Commerce in Disney California Adventure® Park to receive a "stroller as wheelchair" tag to be placed on your stroller for easy identification by our attractions Cast Members.



#### Q: Where can we go if my family member with a cognitive disability becomes over-stimulated (has a "melt down") or needs a break area?

A: You can ask a Cast Member where the nearest quiet location is located. Examples of break areas include First Aid in Disneyland® Park (on Main Street, U.S.A. near the Plaza Inn restaurant) and in Disney California Adventure® Park (on Buena Vista Street next to the Chamber of Commerce). Please refer to pages 31 and 32 of this Guide for further suggestions.

#### Q: Are restrooms readily available in the theme parks and do you also offer companion (sometimes called "family") restrooms?

A: Yes, there are multiple men's and women's restroom facilities throughout our parks. We do also offer companion (family) restrooms in locations, including First Aid, which are listed in our Guides for Guests with Disabilities. These restrooms are larger than traditional restrooms and can be helpful if your family member with a cognitive disability needs assistance or requires that someone be with them in the restroom. Note that many of our restrooms use automatic toilet flushing equipment which can be loud.

#### Q: How can I find out what each of the attractions at Disneyland® Park and Disney California Adventure® Park are like? Is there a listing that outlines the various special effects in each as well?

A: Yes. Please refer to pages 15-28 of this Guide for further information about each attraction including details such as how long a ride might take and the type of special effects it has (smells/scents, flashing lights, loud noises, darkness, etc.). Additional information about our attractions can be found by visiting our website at www.disneyland.com or by calling (714) 781-4636.

#### Q: How can I find out about food options/preparation methods for my family member with a cognitive disability who has specific dietary needs?

A: Most table service restaurants in the theme parks can accommodate most food allergies or intolerances and advanced requests can be made when booking your dining reservation or by speaking with the chef or a manager on duty at the restaurant. Guests with food allergies or intolerances are also allowed to bring food items into the theme parks. Please inform the Cast Member at bag check that someone in the party has a food allergy or intolerance. Note that Cast Members are prohibited from storing, preparing, cooking or reheating any food brought into our theme parks. Additional dietary information, including policies and further accommodations, can be found by visiting our website at www.disneyland.com or by calling (714) 781-3463.

# Q: Are there any other tools or resources the *Disneyland®* Resort offers for my trip planning or during my

A: If you have any questions or require information upon arrival at the theme parks, visit Guest Relations at either City Hall in Disneyland® Park or the Chamber of Commerce in Disney California Adventure® Park. Additional information can be found by visiting our website at www.disneyland.com or by calling (714) 781-4636. The Disneyland® Park and Disney California Adventure® Park Guides for Guests with Disabilities are also available for download from this website. These outline specific information about each attraction, including height requirements and health restrictions.

# Fun at the Disneyland® Resort!

Trip Planning Strategies for Families of Individuals with Cognitive Disabilities

When going on a family outing, especially to a place like the *Disneyland®* Resort with its crowds and various sights, sounds and smells, it is critical to plan ahead. This Guide contains tips and tools designed to promote the enjoyment of the *Disneyland®* Resort experience for everyone involved.

While you plan and prepare for your trip, keep in mind, this experience is supposed to be fun, not just for your family member with a cognitive disability, but for your entire family!

### WHAT TO EXPECT



1. Drive and park the car



2. Ride the tram or bus to the park



3. Go through security check



4. Buy and hand in tickets



5. Study the map



6. Visit
Guest Relations



7. Have some fun!



8. Get your favorite snack



9. Take a break



10. Time to go home

#### HOW TO PREPARE

- **1) Review this Guide**. This Guide gives an overview of the parks and what to expect during your trip. Knowing what to expect is a key component of a successful adventure!
- 2) Create or review a Visual Schedule. The previous page of this Guide provides an overview of a possible timeline for a day of fun at *Disneyland* Park or *Disney California Adventure* Park. Go over this or similar timeline with your family member so he or she can learn the routine.
- **3) Watch videos**. Search www.disneyland.com or other sites for videos of *Disneyland* Resort experiences. There are video tours of the Theme Parks, of certain rides and of the many Cast Members (employees) and characters your family will see during your trip.
- **4) Study the map**. You can find comprehensive maps of both *Disneyland* Park and *Disney California Adventure* Park at www.disneyland.com. Review the maps with your family and try to lay out a plan for your day.
- **5) Choose a place on the map to meet in case you are separated**. Be sure your family member is aware of the location and show it to them once you arrive. Continue to stress the importance of staying close together at all times.
- **6) Practice waiting in line**. Waiting in line can be a big part of *Disneyland* Park and *Disney California Adventure* Park experience. Practice waiting if you can either at home or in lines at the grocery store, ice cream shop, etc.

#### WHAT TO BRING

- 1) A bracelet or nametag with your family member's name, a contact number for you, and any other important things to know about your family member.
- **2) Ear plugs or headphones**. The parks can be very noisy in certain places. There might be fireworks or announcements on loudspeakers. If you choose to go on fast rides, the sounds from the fellow riders may scare your family member.
- **3) A favorite device or activity.** Bring your family member's tablet, video game, comic book, or anything else you think might distract them and keep them occupied during any periods of waiting.
- **4) Reinforcers for good behavior.** Trips to the park can be long, so items that motivate your family member will be helpful in reinforcing good behavior so your family is able to enjoy a full day of fun!
- **5) A sensory toy**, like a stress ball or other calming item, in the event your family member experiences sensory overload (the sights, sounds, smells and commotion at *Disneyland*\* Park or *Disney California Adventure*\*Park could become an issue).





Upon arriving at the *Disneyland*® Resort, your family will be directed to a parking location and separate parking facilities exist for the theme parks (combined parking areas for both *Disneyland*® Park and *Disney California Adventure*® Park), the *Downtown Disney*® District, and the *Disneyland*® Resort Hotels. Depending on availability, you may be directed to an alternate parking facility. The largest parking area for the theme parks is the Mickey and Friends Parking Structure, a 6-story parking garage off Disneyland Drive followed by the Buzz, Woody, and Jessie (Toy Story®) parking lots at the intersection of Harbor Boulevard and Convention Way.

Once you park your vehicle, please walk to our transportation pick up area where your family might take either an open-aired tram (at the base of the Mickey and Friends Parking Structure) or bus (at the entrance to the Toy Story® parking lots) to our main entrance plaza. Each section of the tram has a series of rows facing forward and at least one row facing backwards. Each row accomodates 4 adults and has closing doors. Note that you can also walk from both parking areas to the main entrance plaza (15-20 minute walk).

For further information about parking prices, hours, or if need help finding your way to the *Disneyland*° Resort, visit our website at www.disneyland.com or call (714) 781-4636.



## Screening Areas

Before entering our theme parks, there are Guest screening/bag check areas at both the Harbor Boulevard entrance as well as the *Downtown Disney*® entrance to the main entrance plaza. In these locations, Cast Members will be checking bags, backpacks, jackets, and other personal items. Depending on the length of the line, your family may experience some waiting. Also note that the Cast Member will briefly take possession of your personal items so they may be checked. Those with jackets may be asked to open them, and pockets should be emptied.

# Main Entrance Plaza/Esplanade

Once your personal items have been checked, you will be in the main entrance plaza, also known as the Esplanade, which is the gateway to both Disneyland® Park and Disney California Adventure® Park. This is also where your family can purchase tickets, if you need to, as well as rent a stroller, wheelchair, or ECV/ motorized scooter for the day.

## Theme Park Entrances/Turnstiles

With your park tickets in hand, your party can then proceed to the entrance gates/turnstiles of either Disneyland® Park or Disney California Adventure® Park. Depending on the length of the line, your family may experience some waiting. When it is your turn, give your ticket to the Cast Member working the line who will scan your ticket. Your family will then be asked to proceed through a turnstile which includes rotating metal arms that keep track of the number of people entering the park. If requested, and if you have concerns with your family member with a cognitive disability using the turnstile, the Cast Member can also open a manual bypass gate.



When your family arrives at the *Disneyland®* Resort, you will meet the friendly Disney employees who are called "Cast Members". The term "Cast Member" was coined by Walt Disney himself and pays homage to the name given to those performing in a show or in a movie. Cast Members are easily identified by their nametags which also highlight their hometown. All our Cast Members are trained to assist in answering questions and providing directions. In the event a member of your party gets lost, have them find a Cast Member for assistance (please refer to pages 13 and 14 of this Guide for further information).





If a member of your family gets lost, have them immediately find a Cast Member who will assist in trying to reunite you. There is also a lost persons/children location in each theme park (near First Aid in *Disneyland* Park and next to The Bakery Tour in the Pacific Wharf area of *Disney California Adventure* Park) where lost persons can be escorted by Cast Members. It is recommended that you take a photo of members of your party (especially if your family member with a cognitive disability has a tendency to wander off) on your mobile device. This photo can be of great assistance to quickly reunite your party if you are separated. You may also consider making a nametag for your family member that includes their name as well as a family member's name and mobile phone number.



Main Street, U.S.A.	Description	Scents/ Smells	Flashing Lights	Loud Noises	Periods of Darkness	Bumps	Fast	Lifts off Ground	Wet	Element of Surprise	Type of Restraint	Amt of Time	FASTPASS?
Disneyland® Railroad	Slow moving train ride around perimeter of park. Multiple stations along route. Grand Canyon and Primeval World dioramas part of ride between Tomorrowland and Main Street, USA stations	1			1					Short tunnels; Enclosed dioramas between Tomorrowland and Main St stations	N/A	Full route: 15-20 Min	
Horseless Carriage	One way transportation to/from Main St. Town Square and Sleeping Beauty Castle										N/A	10 Min	
Fire Engine	Stationary fire truck to explore (located at the Fire Station). Sometimes available for one way transportation			1							N/A	Self Paced	
Horse-Drawn Streetcar	One way transportation to/from Main St. Town Square and Sleeping Beauty Castle										N/A	10 Min	
Omnibus	One way transportation to/from Main St. Town Square and Sleeping Beauty Castle										N/A	10 Min	
Great Moments with Mr. Lincoln	Historic look at the life of President Abraham Lincoln										N/A	20 Min	
Main Street Cinema	Theater featuring continuously running Disney cartoons										N/A	Self Paced	
Adventureland	Description	Scents/ Smells	Flashing Lights	Loud Noises	Periods of Darkness	Bumps	Fast	Lifts off Ground	Wet	Element of Surprise	Type of Restraint	Amt of Time	FASTPASS?
Enchanted Tiki Room	Tropical show presented in the round featuring birds, tiki poles, and plants									Simulated thunder & lightning	N/A	20 Min	
Jungle Cruise	Guided tour down famous rivers of the world	1		1	1				1	Loud motor & simulated gunshots; Travel through short cave	N/A	10 Min	
Indiana Jones™ Adventure	Fast paced, roller coaster type ride following in the footsteps of Indiana Jones		1							Quick turns, fire, & air bursts	Lap Belt	7 Min	
Tarzan's Treehouse™	Tour Tarzan's jungle home built in an 80 ft tree. Also visit the interactive Base Camp										N/A	Self Paced	
Critter Country	Description	Scents/ Smells	Flashing Lights	Loud Noises	Periods of Darkness	Bumps	Fast	Lifts off Ground	Wet	Element of Surprise	Type of Restraint	Amt of Time	FASTPASS?
Splash Mountain	Fast paced, roller coaster type water ride featuring B'rer Rabbit, B'rer Fox, and B'rer Bear				1					Splashing water & several drops	Lap Bar	7 Min	
Davy Crockett's Explorer Canoes	Guest participation canoe ride on the Rivers of America. Open seasonally	1									N/A	10 Min	
The Many Adventures of Winnie the Pooh	Ride featuring Winnie the Pooh, Tigger, and friends			1							Lap Bar	5 Min	



New Orleans Square	Description	Scents/ Smells	Flashing Lights	Loud Noises	Periods of Darkness	Bumps	Fast	Lifts off Ground	Wet	Element of Surprise	Type of Restraint	Amt of Time	FASTPASS?
Pirates of the Caribbean	Boat ride featuring Captain Jack Sparrow and his merry band of pirates. Features 2 drops in total darkness									2 drops in darkness; Splashing water	N/A	12 Min	
Haunted Mansion	Ride through a haunted house inhabited by 999 ghosts									Periods of darkness; Pop up characters	Lap Bar	7 Min	

Frontierland	Description	Scents/ Smells	Flashing Lights	Loud Noises	Periods of Darkness	Bumps	Fast	Lifts off Ground	Wet	Element of Surprise	Type of Restraint	Amt of Time	FASTPASS?
Pirate's Lair on Tom Sawyer Island	Interactive island in middle of the Rivers of America. Must take raft to get to/from island										N/A	Self Paced	
The Golden Horseshoe Stage	Shows performed throughout the day. Also offers food and beverage										N/A	Self Paced	
Frontierland Shootin' Exposition	Outdoor shooting arcade. Additional cost to participate										N/A	Self Paced	
Mark Twain Riverboat	Boat ride on the Rivers of America									Whistle & loud motor	N/A	10 Min	
Sailing Ship Columbia	Boat ride on the Rivers of America									Bell & cannon blast	N/A	10 Min	
Big Thunder Mountain Railroad	Fast paced, roller coaster type ride that is the "wildest ride in the wilderness"									Quick turns, sudden drops, & simulated earthquake	Lap Belt	5 Min	
Big Thunder Ranch	Petting zoo & performance area										N/A	Self Paced	
Fantasmic!	Night-time show starring Mickey featuring water jets, projections, and pyrotechnics performed on the Rivers of America. LIMITED viewing areas										N/A	30 Min	



Fantasyland	Description	Scents/ Smells	Flashing Lights	Loud Noises	Periods of Darkness	Bumps	Fast	Lifts off Ground	Wet	Element of Surprise	Type of Restraint	Amt of Time	FASTPASS
Royal Hall @ Fantasy Faire	Character Meet and Greet featuring Disney Princesses										N/A	Depends on Wait Time	
Royal Theatre @ Fantasy Faire	Comedic storytelling featuring characters from "Tangled" and "Beauty & the Beast"										N/A	Depends on Wait Time	
Pinocchio's Daring Journey	Ride featuring characters and scenes from Pinocchio									Quick turns	Lap Bar	3 Min	
Snow White's Scary Adventures	Ride featuring characters and scenes from Snow White & the 7 Dwarfs. Some scenes may be frightening									Quick turns	Lap Bar	3 Min	
Sleeping Beauty Castle Walkthrough	Walk through of Sleeping Beauty Castle. Alternate experience available										N/A	Self Paced	
King Arthur Carrousel	Carrousel ride with elaborately decorated horses and chariots										Lap Belt	5 Min	
Casey Jr. Circus Train	Train ride based on characters from Dumbo the Flying Elephant										N/A	5 Min	
Dumbo the Flying Elephant	Spinning aerial ride featuring Guest-controlled Dumbos										Lap Belt	3 Min	
Mr. Toad's Wild Ride	Ride featuring characters and scenes from The Adventures of Ichabod and Mr. Toad									Quick turns; Simulated train headlight	Lap bar	5 Min	
Peter Pan's Flight	Slow moving ride featuring characters and scenes from Peter Pan									Quick turns	Lap Bar	5 Min	
Mad Tea Party	Spinning tea cup ride based on Alice in Wonderland									Spinning	N/A	N/A	
Alice in Wonderland	Ride featuring scenes and characters from Alice in Wonderland									Quick turns	Lap Bar	7 Min	
Pixie Hollow	Character Meet and Greet featuring Disney Fairies										N/A	Depends on Wait Time	
Matterhorn Bobsleds	Fast paced, roller coaster type ride in and around a mountain						1			Quick turns, sudden drops, & Abominable Snowman	Lap Belt	7 Min	
Storybook Land Canal Boats	Guided slow moving boat ride through Storybook Land									Travel through short cave	N/A	10 Min	
"it's a small world"	Slow moving boat ride featuring dolls and scenes from countries around the world										N/A	10 Min	
Mickey & the Magical Map @ Fantasyland Theatre	Stage show featuring Mickey, King Louie, and other Disney characters										N/A	30 Min	



Mickey's Toontown	Description	Scents/ Smells	Flashing Lights	Loud Noises	Periods of Darkness	Bumps	Fast	Lifts off Ground	Wet	Element of Surprise	Type of Restraint		FASTPASS?
Goofy's Playhouse	Interactive play area										N/A	Self Paced	
Donald's Boat	Interactive play area with water features										N/A	Self Paced	
Gadget's Go Coaster	Fast paced, roller coaster type ride									Quick turns & sudden drops	Lap Bar	5 Min	
Chip 'n Dale Treehouse	Interactive play area										N/A	Self Paced	
Mickey's House and Meet Mickey	Character Meet and Greet and walk through to meet Mickey Mouse himself										N/A	Depends on Wait Time	
Minnie's House	Interactive walk through of Minnie's house										N/A	Self Paced	
Roger Rabbit's Car Toon Spin	Spinning car ride featuring characters and scenes from Who Framed Roger Rabbit?									Quick turns	Lap Belt	7 Min	

Tomorrowland	Description	Scents/ Smells	Flashing Lights	Loud Noises	Periods of Darkness	Bumps	Fast	Lifts off Ground	Wet	Element of Surprise	Type of Restraint	Amt of Time	FASTPASS?
Finding Nemo Submarine Voyage	Underwater submarine ride featuring characters and scenes from Finding Nemo. Confined space. Alternate experience available									Confined space in submarine	N/A	10 Min	
Disneyland® Monorail	Elevated train traveling between Tomorrowland and Downtown Disney										N/A	10 to 20 Min	
Autopia	Go kart-type ride on a "highway of the future"									Loud motors	Lap belt	7 Min	
Innoventions	Features interactive and walk through exhibits showcasing technology of the future										N/A	Self Paced	
Space Mountain	Fast paced, roller coaster type ride through the darkness of space									Quick turns & sudden drops in total darkness	Lap Belt	5 Min	1
Starcade	Video arcade. Additional cost to participate										N/A	Self Paced	
Star Tours-The Adventures Continue	Fast paced, simulator with 3D effects and featuring characters and scenes from the Star Wars films									3D effects; Quick turns & sudden drops	Lap Belt	7 Min	
Astro Orbitor	Spinning ride that allows honorary astronauts to control how high or low their rocket ship goes					1					Lap Belt	3 Min	
Buzz Lightyear Astro Blasters	Interactive target shooting ride experience featuring Buzz Lightyear and the evil Emperor Zurg			1						Guest-controlled spinning	Lap Bar	7 Min	



Bue	ena Vista Street	Description	Scents/ Smells	Flashing Lights	Loud Noises	Periods of Darkness	Bumps	Fast	Lifts off Ground	Wet	Element of Surprise	Type of Restraint		FASTPASS?
F	lad ('ar Irallav - I	Trolley to/from Buena Vista Street to The Tower of Terror. Multiple stations along route									Bell	N/A	10 to 20 Min	

"a bug's land"	Description	Scents/ Smells	Flashing Lights	Loud Noises	Periods of Darkness	Bumps	Fast	Lifts off Ground	Wet	Element of Surprise	Type of Restraint		FASTPASS?
Francis' Ladybug Boogie	Spinning ride similar to Mad Tea Party in Disneyland Park									Spinning	N/A	3 Min	
Flik's Flyers	Spinning aerial ride										N/A	3 Min	
Tuck and Roll's Drive 'Em Buggies	Bumper car-style ride									Bumping by other cars	Lap Belt	3 Min	
Princess Dot Puddle Park	Interactive play area with water features									Splashing water	N/A	Self Paced	
Heimlich's Chew Chew Train	Slow moving train ride featuring Heimlich from Disney-Pixar's A Bug's Life										Lap Belt	3 Min	
It's Tough to be a Bug	3D movie featuring characters from Disney-Pixar's A Bug's Life								1	3D effects including water, spiders drop from ceiling, air bursts, & moving seats	N/A	10 Min	



Hollywood Land	Description	Scents/ Smells	Flashing Lights	Loud Noises	Periods of Darkness	Bumps	Fast	Lifts off Ground	Wet	Element of Surprise	Type of Restraint	Amt of Time	FASTPASS?
Disney Junior— Live on Stage!	Show featuring the Disney Jr. characters. Streamers, bubble, and paper coins fall from the ceiling										N/A	30 Min	
Muppet*Vision 3D	3D movie featuring Kermit the Frog, Miss Piggy, and all their friends									3D effects; Squirting water	N/A	30 Min	
Sorcerer's Workshop	Walk through experience which inlcudes Ursula's Lair and Beast's Library										N/A	Self Paced	
Character Close Up	Walk through exhibit featuring character art. Zoetrope uses strobe effects									Strobe effect for Zoetrope	N/A	Self Paced	
Animation Academy	Workshop teaching Guests how to draw like a Disney Animator										N/A	15 Min	
Turtle Talk with Crush	Interactive show featuring Crush from Finding Nemo										N/A	15 Min	
The Hollywood Backlot Stage	Performance area for visiting Guest groups										N/A	Varies	
Monsters, Inc. Mike and Sulley to the Rescue!	Ride featuring characters and scenes from Monsters, Inc.									Quick turns	Lap Bar	5 Min	
Disney's Aladdin—A Musical Spectacular	Stage show featuring characters and scenes from Disney's Aladdin									Performers in audience	N/A	45 Min	
The Twilight Zone Tower of Terror™	Fast paced thrill ride with simulated elevator drops									Quick turns & sudden drops	Lap Belt	7 Min	

Cars Land	Description	Scents/ Smells	Flashing Lights	Periods of Darkness	Bumps	Fast	Lifts off Ground	Wet	Element of Surprise	Type of Restraint	Amt of Time	FASTPASS?
Mater's Junkyard Jamboree	Whipping-style ride featuring Mater and Tractors from Disney-Pixar's Cars								Quick turns	Lap Bar	3 Min	
Luigi's Flying Tires	Bumper car-style ride featuring giant tires floating on a cushion of air								Bumping by other tires	Lap Belt	3 Min	
Radiator Springs Racers	Fast paced, roller coaster type ride through Radiator Springs and Ornament Valley with a race to the finish line								Quick & high banking turns	Lap Belt	5 Min	

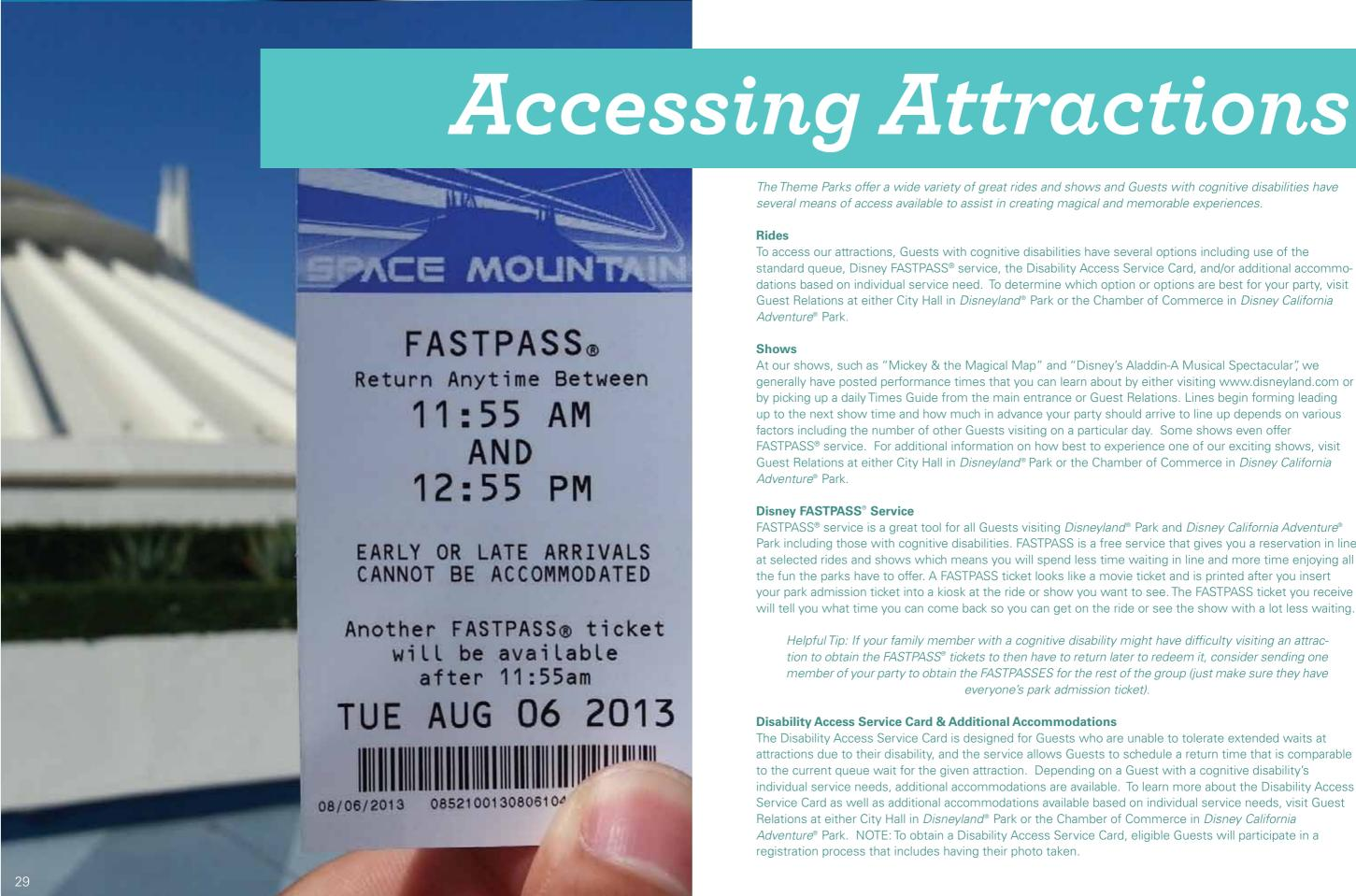
Pacific Wharf	Description	Scents/ Smells	Flashing Lights	Periods of Darkness	Bumps	Fast	Lifts off Ground	Wet	Element of Surprise	Type of Restraint	Amt of Time	FASTPASS?
The Bakery Tour	Tour through a working bakery featuring the sour dough bread making process									N/A	15 Min	
	Walk through exhibit featuring coming attractions at the Disneyland Resort									N/A	Self Paced	



Paradise Pier	Description	Scents/ Smells	Flashing Lights	Loud Noises	Periods of Darkness	Bumps	Fast	Lifts off Ground	Wet	Element of Surprise	Type of Restraint	Amt of Time	FASTPASS?
California Screamin'	Fast paced, roller coaster type ride which includes a loop					1				Quick turns, sudden drops, & a loop	Over Shoulders	5 Min	1
King Triton's Carousel	Carrousel ride with elaborately decorated sea creatures and chariots										Lap Belt	3 Min	
Toy Story Midway Mania!®	3D interactive target shooting ride experience featuring characters from Disney-Pixar's Toy Story									Spinning & quick turns	Lap Bar	5 Min	
Mickey's Fun Wheel	Ferris Wheel with moving and non moving cars									Some cars move on a track	N/A	10 Min	
Silly Symphony Swings	Swing-based spinning aerial ride										Lap Bar	3 Min	
Goofy's Sky School	Fast paced, roller coaster type ride featuring Goofy									Quick turns & sudden drops	Lap Bar	5 Min	
Jumpin' Jellyfish	Ride featuring drops from the top of a tower									Sudden drops	Lap Belt	3 Min	
Golden Zephyr	Spinning aerial ride										Lap Belt	5 Min	
The Little Mermaid Ariel's Undersea Adventure	Slow moving ride featuring Ariel and other characters from The Little Mermaid									Villains & some darkness	Lap Bar	5 Min	
World of Color	Night-time show featuring water jets, projections, and lasers performed on Paradise Bay. LIMITED viewing areas			1							N/A	30 Min	

Grizzly Peak	Description	Scents/ Smells	Flashing Lights	Loud Noises	Periods of Darkness	Bumps	Fast	Lifts off Ground	Wet	Element of Surprise	Type of Restraint	Amt of Time	FASTPASS?
	Fast paced, roller coaster type water ride down the Grizzly River in giant inner tubes									Possibility of getting wet	Lap Belt	10 Min	
Redwood Creek Challenge Trail	Interactive play area										N/A	Self Paced	

Condor Flats	Description	Scents/ Smells	Flashing Lights	Loud Noises	Periods of Darkness	Rumns	Fast	Lifts off Ground	Wet	Element of Surprise	Type of Restraint	Amt of Time	FASTPASS?
Soarin' Over Calif	ia Elevated hang glider simulator featuring famous Californi landmarks									Ride vehicle lifts off ground; Simulated flight		7 Min	



The Theme Parks offer a wide variety of great rides and shows and Guests with cognitive disabilities have several means of access available to assist in creating magical and memorable experiences.

To access our attractions, Guests with cognitive disabilities have several options including use of the standard queue, Disney FASTPASS® service, the Disability Access Service Card, and/or additional accommodations based on individual service need. To determine which option or options are best for your party, visit Guest Relations at either City Hall in Disneyland® Park or the Chamber of Commerce in Disney California Adventure® Park.

#### Shows

At our shows, such as "Mickey & the Magical Map" and "Disney's Aladdin-A Musical Spectacular", we generally have posted performance times that you can learn about by either visiting www.disneyland.com or by picking up a daily Times Guide from the main entrance or Guest Relations. Lines begin forming leading up to the next show time and how much in advance your party should arrive to line up depends on various factors including the number of other Guests visiting on a particular day. Some shows even offer FASTPASS® service. For additional information on how best to experience one of our exciting shows, visit Guest Relations at either City Hall in Disneyland® Park or the Chamber of Commerce in Disney California Adventure® Park.

#### Disney FASTPASS® Service

FASTPASS® service is a great tool for all Guests visiting Disneyland® Park and Disney California Adventure® Park including those with cognitive disabilities. FASTPASS is a free service that gives you a reservation in line at selected rides and shows which means you will spend less time waiting in line and more time enjoying all the fun the parks have to offer. A FASTPASS ticket looks like a movie ticket and is printed after you insert your park admission ticket into a kiosk at the ride or show you want to see. The FASTPASS ticket you receive will tell you what time you can come back so you can get on the ride or see the show with a lot less waiting.

Helpful Tip: If your family member with a cognitive disability might have difficulty visiting an attraction to obtain the FASTPASS® tickets to then have to return later to redeem it, consider sending one member of your party to obtain the FASTPASSES for the rest of the group (just make sure they have everyone's park admission ticket).

#### **Disability Access Service Card & Additional Accommodations**

The Disability Access Service Card is designed for Guests who are unable to tolerate extended waits at attractions due to their disability, and the service allows Guests to schedule a return time that is comparable to the current queue wait for the given attraction. Depending on a Guest with a cognitive disability's individual service needs, additional accommodations are available. To learn more about the Disability Access Service Card as well as additional accommodations available based on individual service needs, visit Guest Relations at either City Hall in Disneyland® Park or the Chamber of Commerce in Disney California Adventure® Park. NOTE: To obtain a Disability Access Service Card, eligible Guests will participate in a registration process that includes having their photo taken.



# Need A Break?

There are so many places throughout Disneyland® Park and Disney California Adventure® Park that are great for taking a break. There are also areas to relax that are typically a "little less busy" (depending on time of year and time of day) if your family member with a cognitive disability needs some down time. Some examples include:

# Disneyland

Main Street, USA: First Aid

**Critter Country:** Near The Many Adventures of Winnie the Pooh attraction

Frontierland: Pirates Lair on Tom Sawyer Island (NOTE: you must take a raft ride to/from the island

and some waiting may be required) **Frontierland:** Big Thunder Ranch

Mickey's Toontown: Planter area in front of Roger Rabbit's Car Toon Spin attraction Table service and quick service restaurant seating areas (during non-peak periods)



**Buena Vista Street:** First Aid next to the Chamber of Commerce

Hollywood Land: Backlot area near the Monsters Inc., Mike and Sulley to the Rescue! attraction

"a bug's land": All areas

Cars Land: Connector between Cars Land and "a bug's land" near the Luigi's Flying Tires attraction

Paradise Pier: World of Color viewing area (during the day when no shows are being

performed)

Paradise Pier: Seating area of Boardwalk Pizza & Pasta/Paradise Garden Grill

Grizzly Peak: Redwood Creek Challenge Trail

Table service and quick service restaurant seating areas (during non-peak periods)



# Characters

Would you and your family like to see or even meet Disney Characters from your favorite movies or television shows? Many of our shows, parades, and rides at *Disneyland®* Park and *Disney California Adventure®* Park feature Disney Characters as do themed character dining experiences in our theme parks and hotels. You can also share a magical moment together and snap a photograph to capture the memories forever at numerous Disney Character meet and greet locations at both *Disneyland®* Park and *Disney California Adventure®* Park. Characters are also available to sign autographs if your family member with a cognitive disability is a collector. Just bring an autograph book. A listing of character meet and greet locations, as well as all other attractions, can be found on pages 15-28 of this Guide or you can visit www.disneyland.com as well as Guest Relations for more information about all of our character experiences.

